RADCLIFF 67" ACRYLIC OVAL TUB

Cat. No. ATSOVN67F





L: 66-½" W: 29-½" H: 23-½"

Rim: $1-\frac{1}{2}$ W

Water depth: 17-3/8" to top of tub Water depth: 12-3/8" to overflow

The following is recommended for ATSOVN67F tubs:

•Faucets: part #7901 or 7913

Leg tub drain: part #5599LT or 5599TS

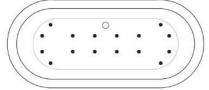


Overflow can be drilled. With overflow drilled this tub requires drain 5599PD. **Tubs that have been**

Tubs that have been drilled with overflow are "special order" and are not returnable.

Gallon Capacity without OF: 55
Gallon Capacity with OF: 46
Shipping Weight: 175 lbs.
Empty Weight: 115 lbs.
Filled Weight without OF: 548 lbs.
Filled Weight with OF: 472 lbs.





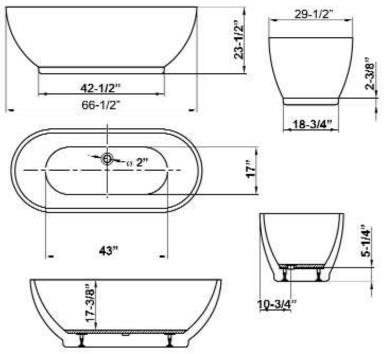
(Air jet configuration if system is added, more info on page 2.)

Features:

- ► Interior and exterior walls acrylic sheets
- ► Air between sheets provides insulation to retain warmth
- ► For use with a freestanding tub filler or faucet mounted on the wall
- ► No faucet holes
- ► No overflow
- ▶ Tub is thoroughly inspected before shipment
- ► IAPMO Certified
- ► Option to add foam insulation between tub walls available
- ▶ New: Air jet system now available, more info on page 2



Custom Colors Available (inside of tub is always white enamel):
Painted bathtubs are considered "special order" and are not returnable
\$160 Bisque or Black \$250 Designer Color







- A AIR JET Bottom air jets for maximum bubble action.
- B BLOWER The heart of the massage system.
- C MANIFOLD Double back flow security prevention device.
- D FLEXIBLE PVC HOSING IAPMO certified.
- E MAIN AIR INTAKE HOSE High temperature and pressure resistant.

Air Kit is installed in tub before shipment

Features:

- ▶ 750 Watt blower motor operates system
- ► 300 Watt air heater warms air
- ► System powered by 120V
- ▶ 16 brass air jets placed in bottom of tub
- ► Each air jet has 24 holes
- ► Air jet caps available in white (AIR KIT 1) or black (AIR KIT 2)
- ► Includes 1¼" x 3' main air hose plus 1¼" x 9' extension hose
- ► Automatic system purge after each use
- ► Automatic safety timer turns off system after 20 minutes

Rectangular bathtub

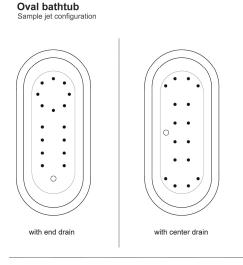
- ► Includes water tight remote control
- ➤ Compatible with most acrylic, copper and resin tubs with no feet
- ▶ Not available with cast iron tubs or tubs with feet

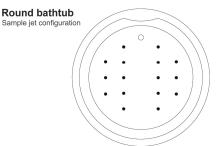
INSIDE TUB VIEW - WILL VARY BY TUB DESIGN

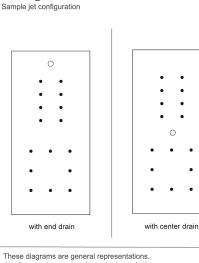




Remote







These diagrams are general representations.
Jet placement may vary dependent on tub shape

